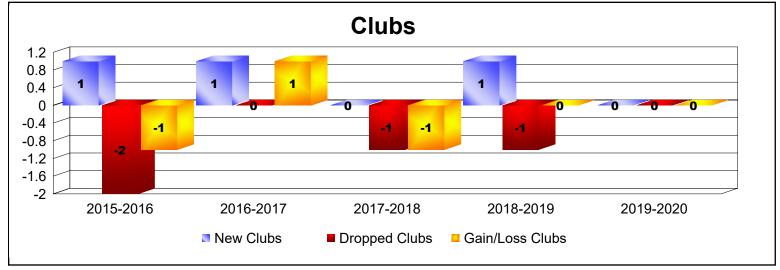
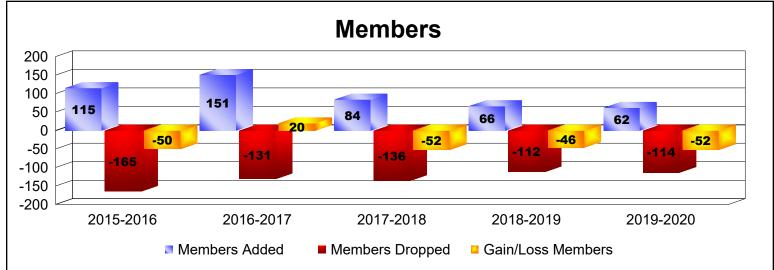
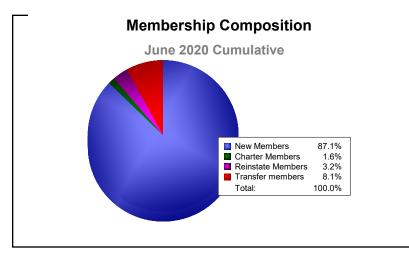
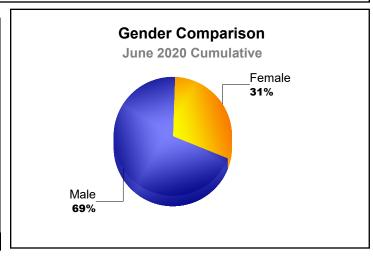
District 9 SE As of June 2020 Cumulative

Year	New Clubs	Dropped Clubs	Gain/ Loss Clubs	New Members	Charter Members	Reinstate Members	Transfer Members	Total Member Added	Total Members Dropped	Gain/ Loss Members
2015-2016	1	-2	-1	76	30	5	4	115	-165	-50
2016-2017	1	0	1	100	46	2	3	151	-131	20
2017-2018	0	-1	-1	80	0	4	0	84	-136	-52
2018-2019	1	-1	0	40	23	2	1	66	-112	-46
2019-2020	0	0	0	54	1	2	5	62	-114	-52
Average	1	-1	0	70	20	3	3	96	-132	-36









MBR0065 Page 1 of 1 7/7/2020 3:43:18AM